Radio-metric navigation and the Pioneer Anomaly

Viktor T. Toth

Carp, ON August 2, 2024

Pioneer 10/11

- Launched in 1972 and 1973
- First to fly beyond the orbit of Mars
- First to visit Jupiter and Saturn
- Design lifespan: 600-900 days



Mission

- Primary mission
 - Explore the asteroid belt
 - Research beyond Mars
 - Up close observations of Jupiter
- Secondary mission
 - Explore the outer solar system
 - Look for gravitational waves
 - Look for "planet X"



Discovery of the anomaly

VOLUME 81, NUMBER 14

PHYSICAL REVIEW LETTERS

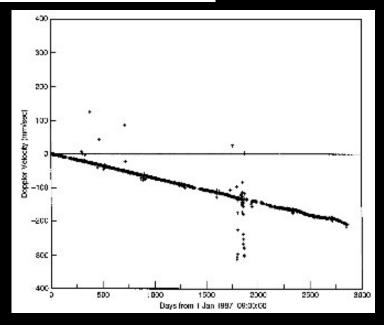
5 OCTOBER 1998

Indication, from Pioneer 10/11, Galileo, and Ulysses Data, of an Apparent Anomalous, Weak, Long-Range Acceleration

John D. Anderson,^{1,*} Philip A. Laing,^{2,†} Eunice L. Lau,^{1,‡} Anthony S. Liu,^{3,§} Michael Martin Nieto,^{4,∥} and Slava G. Turyshev^{1,¶}

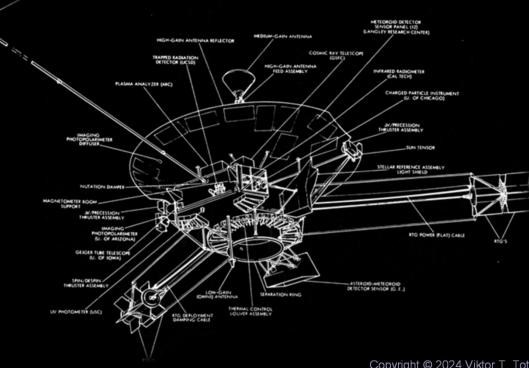
Radio metric data from the Pioneer 10/11, Galileo, and Ulysses spacecraft indicate an apparent anomalous, constant, acceleration acting on the spacecraft with a magnitude $\sim 8.5 \times 10^{-8}$ cm/s², directed towards the Sun. Two independent codes and physical strategies have been used to analyze the data. A number of potential causes have been ruled out. We discuss future kinematic tests and possible origins of the signal. [S0031-9007(98)07300-1]

We conclude, from the JPL-ODP analysis, that there is an unmodeled acceleration a_P towards the Sun of $(8.09 \pm 0.20) \times 10^{-8} \text{ cm/s}^2$ for Pioneer 10 and of $(8.56 \pm 0.15) \times 10^{-8} \text{ cm/s}^2$ for Pioneer 11. The error is determined by use of a five-day batch sequential filter with radial acceleration as a stochastic parameter subject to white Gaussian noise (~500 independent five-day samples of radial acceleration) [4,5]. No magnitude variation of a_P with distance was found, within a sensitivity of $2 \times 10^{-8} \text{ cm/s}^2$ over a range of 40 to 60 AU.

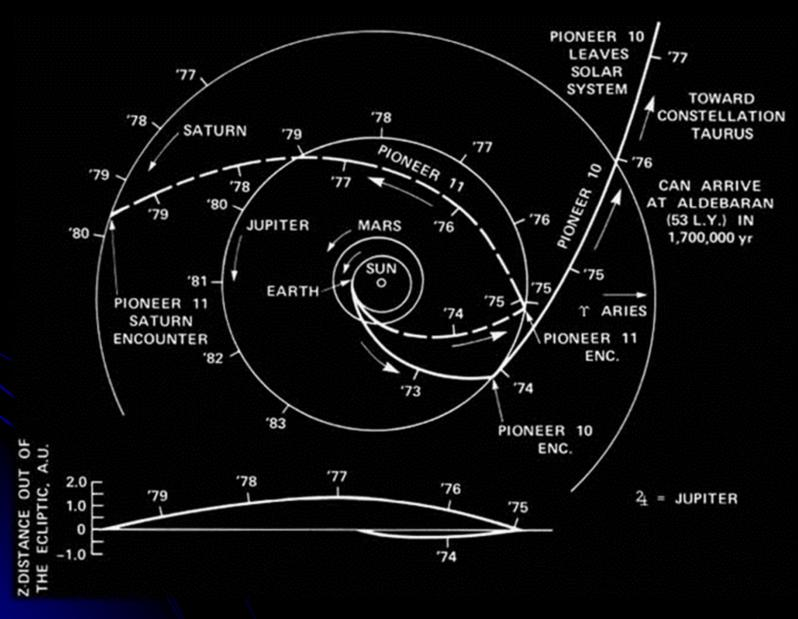


Details about the probes

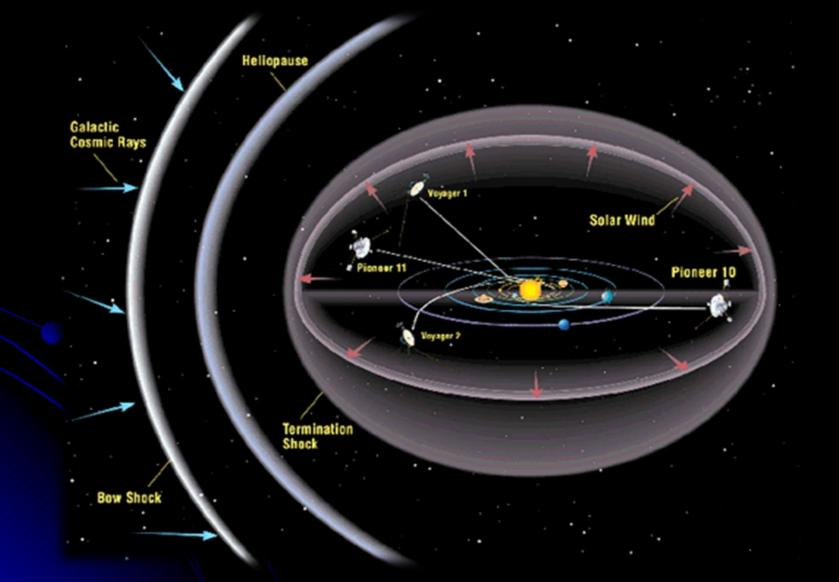
- Mass: ~250 kg
- Spin stabilized (4.8 rpm nominal rate of rotation)
- Radioisotope thermoelectric generators (RTG)
- Electric power: ~160 W (at launch)
- 11 scientific instruments
- 2.75 m antenna
- Transmit power: 8 W
- Data rate: 16-2048 bps



Pioneer trajectories – early years



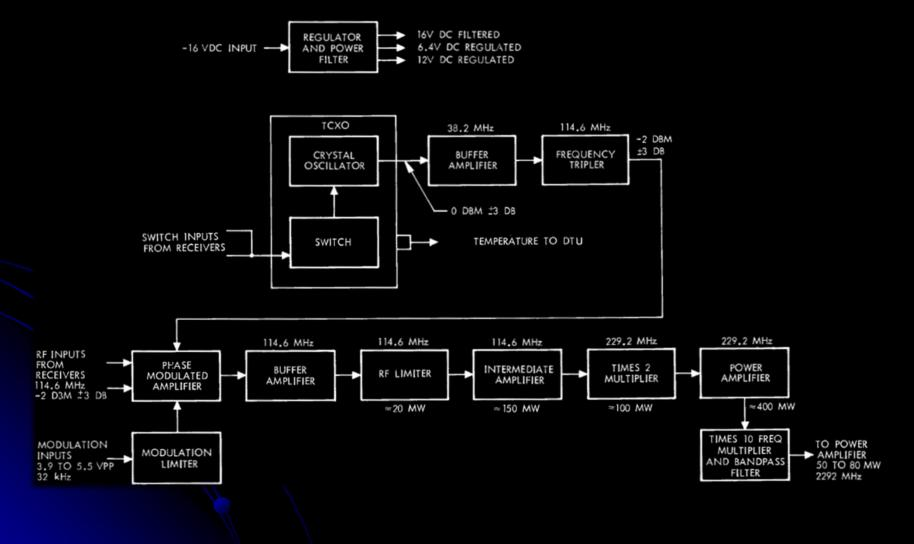
The Pioneer and Voyager probes in the outer solar system



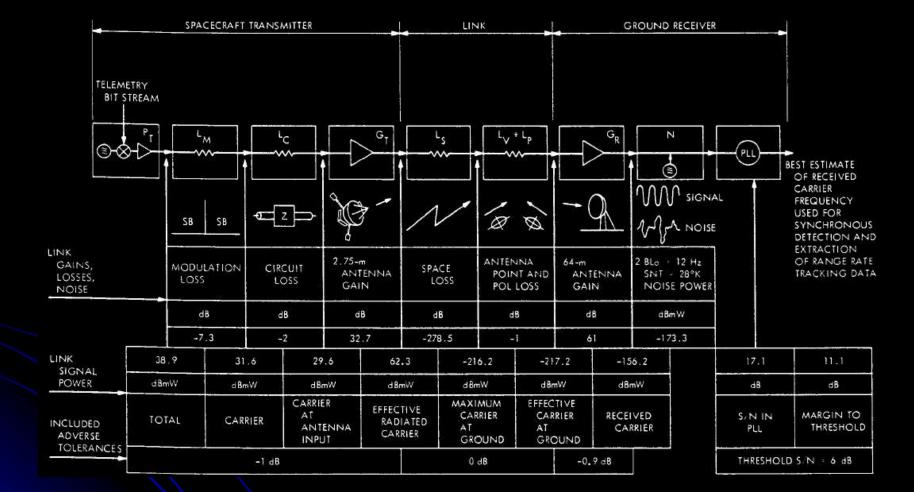
Pioneer 10 after 30 years

- Heliocentric distance: ~80 AU.
- Light round-trip travel time: ~21 hours
- Heliocentric velocity: ~12 km/s
- One instrument (GTT) still operating (shutdown command sent, confirmation never received)
- Electric subsystem ~ 26VDC instead of nominal 28VDC
- Transmitter crystal oscillator failed (probably temperaturerelated)
- Transmitter still operating in coherent mode
- Several temperature readings below calibrated minima
- Fuel lines frozen (no maneuvering capability)

Communications Subsystem Transmitter Block Diagram

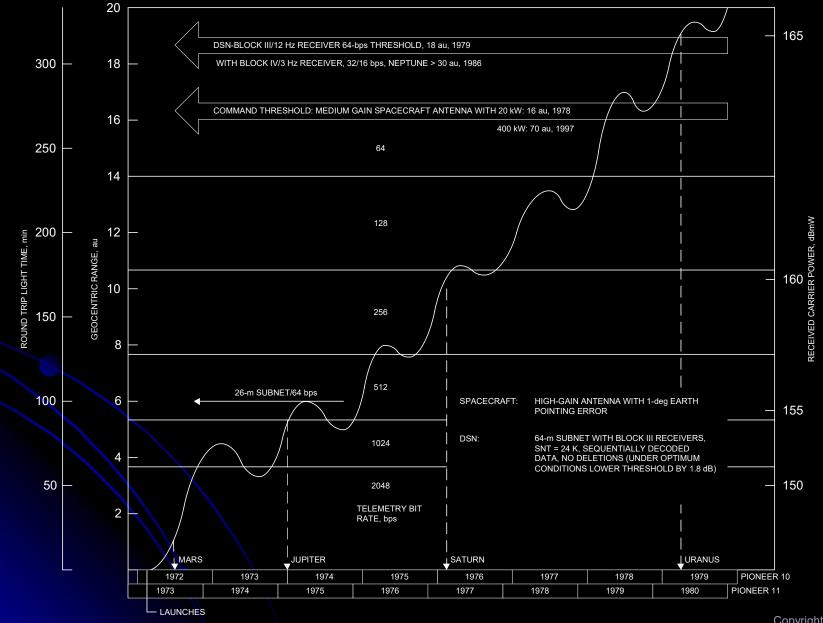


Received power was –181 dBm (<10⁻²¹ W) at EOM



Downlink power budget

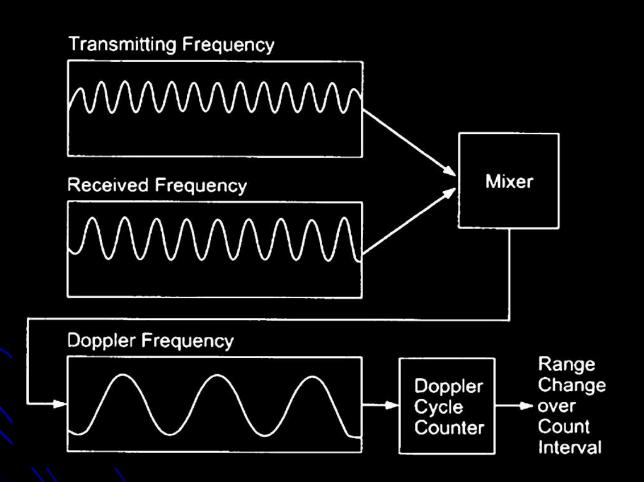
Downlink power budget



Data handling

- Downlink bit rates: 16 2048 bps
- 49152 bits on-board storage (ferrite core)
- Digital Telemetry Unit (~800 ICs)
 - 10 science formats (5 used)
 - 4 engineering formats
 - 3 modes (real-time, store, readout)
- Timing and control
- Commanding
- All downlinked data stored in the form of Master Data Records (MDRs)

Doppler Measurements



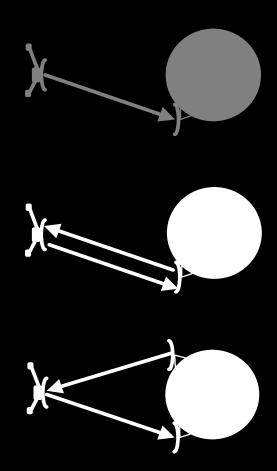
Analysis of Doppler data

Observations are two-way or three-way Doppler

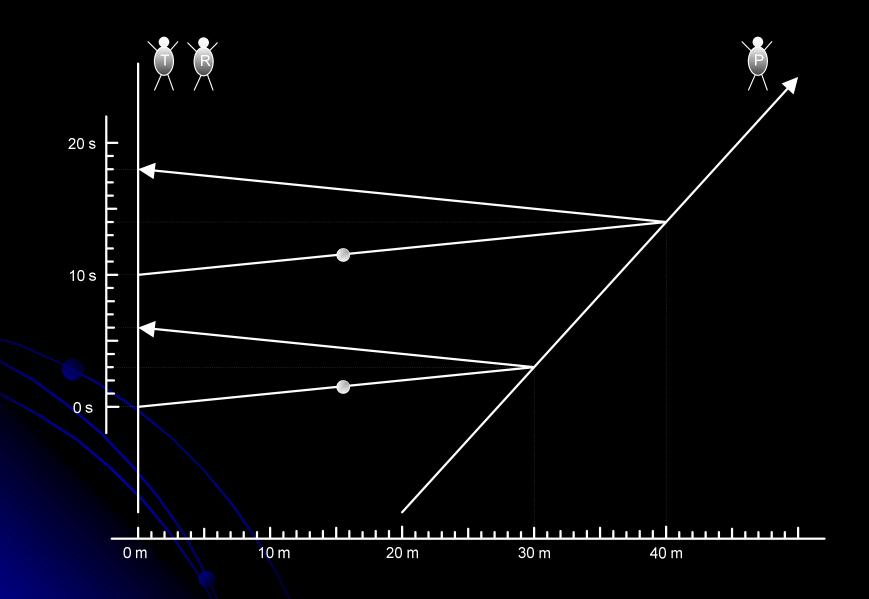
One-way Doppler

Two-way Doppler

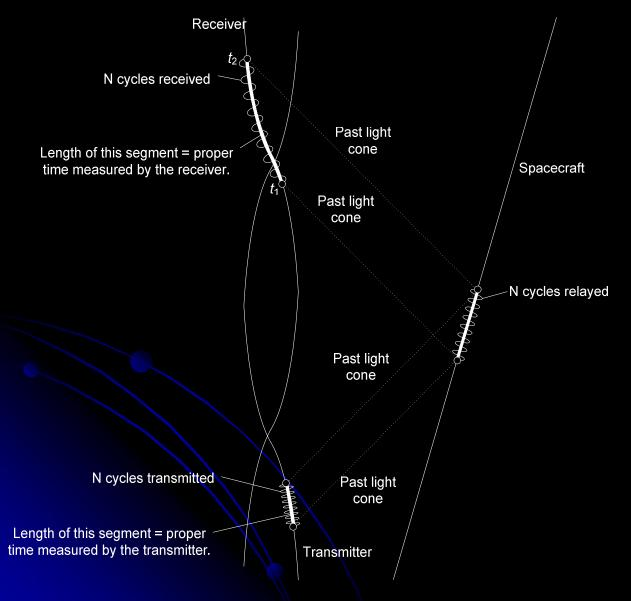
Three-way Doppler



Two-way (or three-way) Doppler

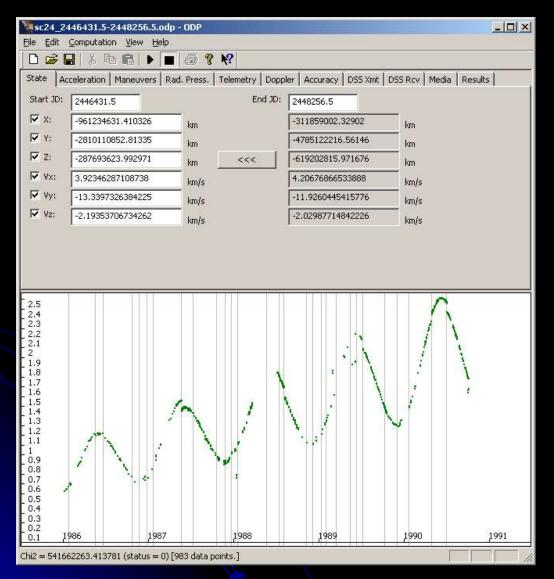


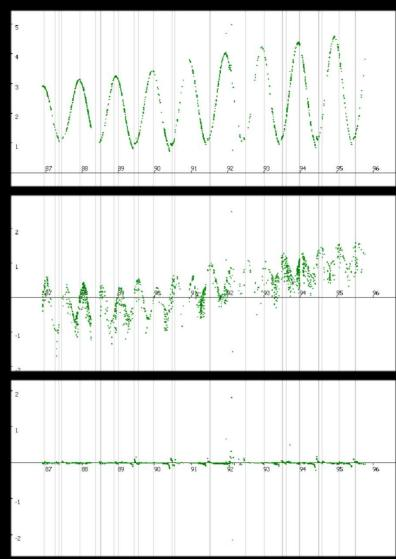
Doppler measurements



- Receiver counts cycles between moments of time t₁ és t₂
- These moments are projected back onto the worldline of the probe and the transmitter. The computation takes into account the following:
 - PPN-gravity of larger solar system bodies
 - Maneuvers
 - Small nongravitational forces (e.g., fuel leaks)
 - Shapiro-delay
 - Impact of interplanetary medium (solar wind plasma)
 - Atmospheric effects
 - Location of ground station (tides, continental drift)
- The number of cycles can be estimated from the transmitter frequency
- This is compared to the number of cycles counted by the receiver
- Iterating the model, we can minimize the residual difference

Orbit estimation

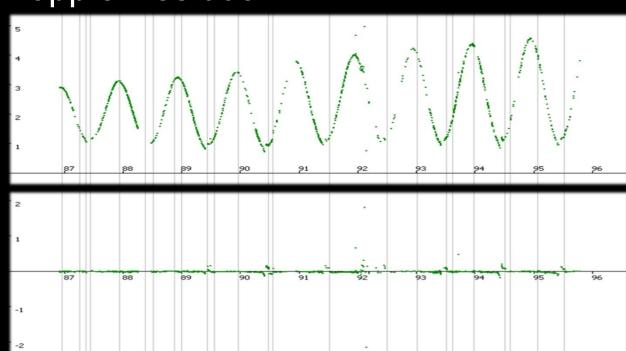




Doppler fitting

- Model predicts the motion of the probe and Doppler
- Antenna measures actual Doppler
- Difference is the "Doppler residual"
- "Bad" fit:

"Good" fit:



Accuracy is measured in mHz!

Accuracy

- 2.29 GHz radio signal is modeled with an accuracy of ~2 mHz over a 20 year span
- Measurement and models must be accurate to better than 1 part in 10¹⁴
- (IEEE 64-bit double precision floating point accuracy: about 1 part in 10¹⁶)

Results and confirmations

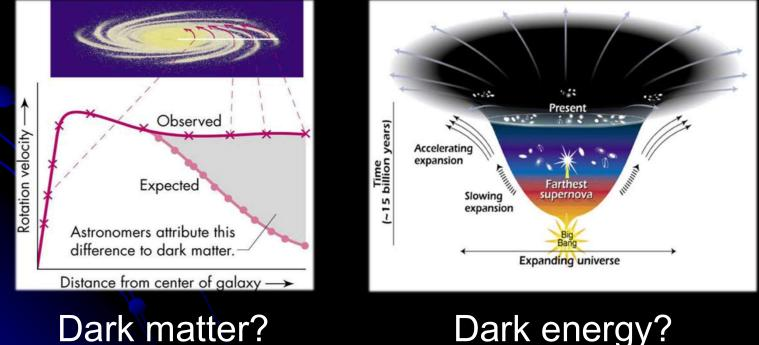
- Research began in 1979 (for "planet X")
- First signs of anomaly in 1980
- Initial JPL ODP analysis in 1990-95
- Aerospace Corporation confirms: 1996-98
- Independent confirmation: Markwardt (2002), Olsen (2005), Toth (2009)
- Limited data available: no telemetry, no thermal model.

Interpreting the residual

- Frequency shift: $(5.99 \pm 0.01) \times 10^{-9}$ Hz/s
- Velocity change: $(8.74 \pm 1.33) \times 10^{-10} \text{ m/s}^2$
- Time dilation: $(2.92 \pm 0.44) \times 10^{-18} \text{ s/s}^2$
- Change in velocity (acceleration) is the "generally accepted" interpretation
- The effect is small in engineering terms but large from the perspective of gravitational physics

Misbehavior of gravity on cosmic scales

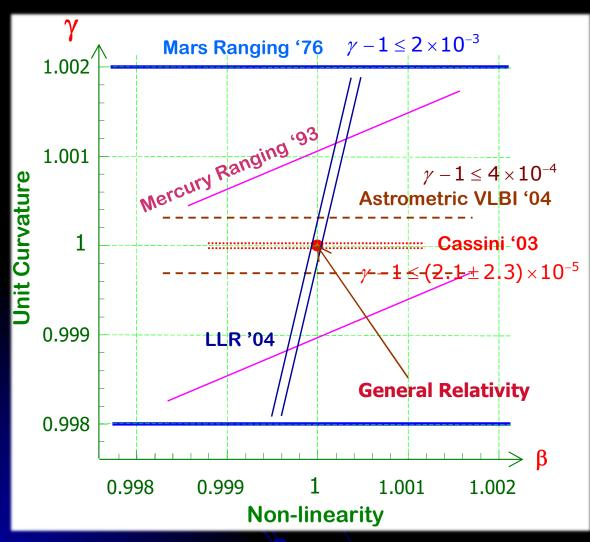
- Galaxies do not rotate as expected
- Supernovas, cosmic background radiation suggest accelerating expansion



Carp, ON

August 2, 2024

Experimental general relativity



$$g_{11} = g_{22} = g_{33} = -\left(1 + \frac{2\gamma}{c^2} \sum_{j \neq i} \frac{\mu_j}{r_{ij}}\right)$$

$$g_{pq} = 0 \quad (p, q = 1, 2, 3; p \neq q)$$

$$g_{14} = g_{41} = \frac{2 + 2\gamma}{c^3} \sum_{j \neq i} \frac{\mu_j \dot{x}_j}{r_{ij}}$$

$$g_{24} = g_{42} = \frac{2 + 2\gamma}{c^3} \sum_{j \neq i} \frac{\mu_j \dot{y}_j}{r_{ij}}$$
Albert Einstein
(1879-1955)

$$g_{34} = g_{43} = \frac{2 + 2\gamma}{c^3} \sum_{j \neq i} \frac{\mu_j \dot{z}_j}{r_{ij}}$$

$$g_{44} = 1 - \frac{2}{c^2} \sum_{j \neq i} \frac{\mu_j}{r_{ij}} + \frac{2\beta}{c^4} \left(\sum_{j \neq i} \frac{\mu_j}{r_{ij}}\right)^2 - \frac{1 + 2\gamma}{c^4} \sum_{j \neq i} \frac{\mu_j \dot{s}_j^2}{r_{ij}}$$

$$+ \frac{2(2\beta - 1)}{c^4} \sum_{j \neq i} \frac{\mu_j}{r_{ij}} \sum_{k \neq j} \frac{\mu_k}{r_{jk}} - \frac{1}{c^4} \sum_{j \neq i} \mu_j \frac{\partial^2 r_{ij}}{\partial t^2}$$


Parameterized post-Newtonian (PPN) formalism following Moyer (JPL Publication 00-7)

Analysis of the anomaly

- Glitch, or "new physics"?
- Suggested explanations:
 - Modified gravity (MOND, STVG, Yukawa potential)
 - Dark matter
 - Cosmological origin ($|a_P| \approx cH_0$: coincidence?)
- Recoil force due to heat generated on board and radiated was not properly investigated.
- Let me explain why this is important:

Heat generated on board

Pioneer power source

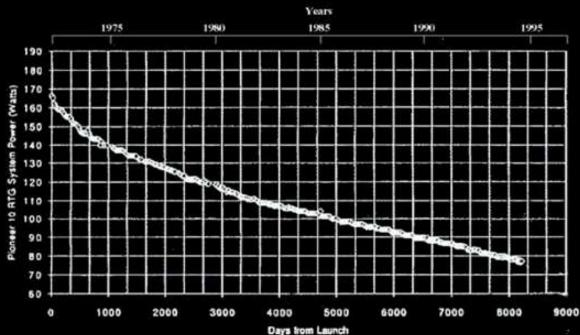


RTG Thermal Power: ~650W

Electrical Power: ~40W

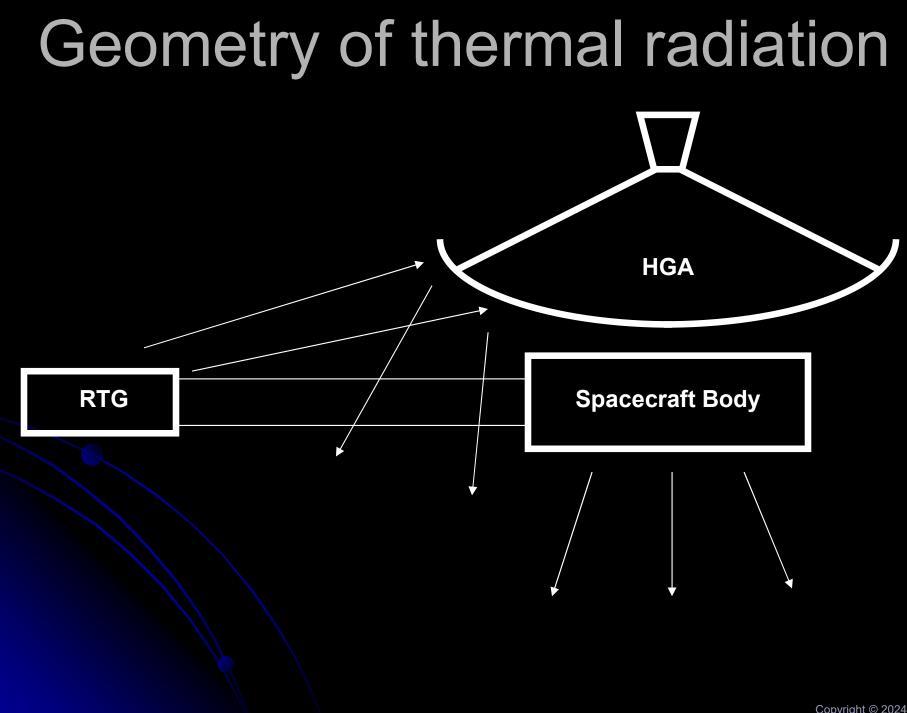
4 RTGs per spacecraft

~4.6 kg ²³⁸Pu on board



Thermal analysis

- Question: How much force is due to on-board generated heat?
- Heat sources are known:
 - RTG waste heat (~2.5 kW)
 - Electric heat (~100 W)
 - Radioisotope heater units (~10 W)
 - Propulsion (transients)



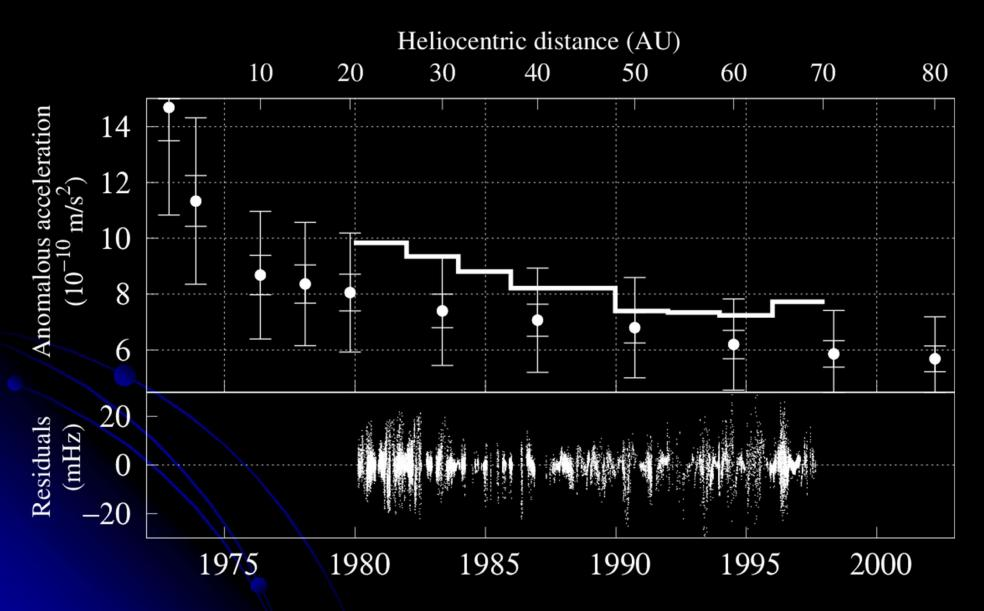
The thermal hypothesis

- Thermal power: 2.5 kW
- Small anisotropy: -2.5% in one direction,
 +2.5% in the other is sufficient
- Thermal models are approximate
- Anisotropy is almost 2 orders of magnitude smaller than the underlying effect

The Role of Telemetry

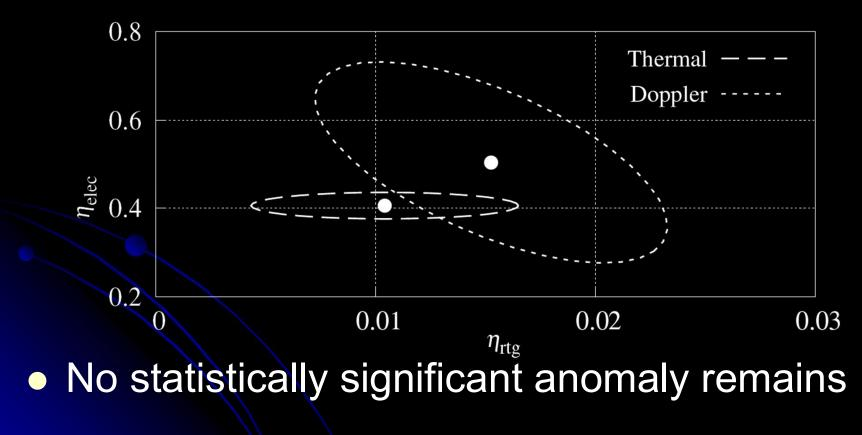
 Available telemetry for the entire mission durations tells us (almost) everything we need to know about on-board forces

Thermal results



Comparison

 The η can be estimated independently based on Doppler and thermal analysis



Some open questions

- Pioneer 11 behavior (no surprises expected)
- Spin rate change
- Initial behavior of anomaly
- Outgassing by surface materials
- RTG surface materials
- Statistical behavior
- DSN signal strength analysis

Other probes

- New Horizons: no funding for Doppler monitoring; opportunity lost
- Voyager-probes: non-spinners
- Other probes: wrong orbits, large RTGs, frequent maneuvers, etc.
- Pioneer 10 and 11 remain the most precisely navigated deep space probe in the foreseeable future

Summary

- In the foreseeable future, Pioneer 10/11 remain the most precise, largest-scale gravitational experiment
- It would have been great to observe deviations from Einstein's gravity in the solar system
- The anomaly was apparent
- Lessons:

- Limits of navigational precision
- Importance of preserving raw data, original project documentation
- "Back of the envelope" calculations are insufficient to estimate very small effects

